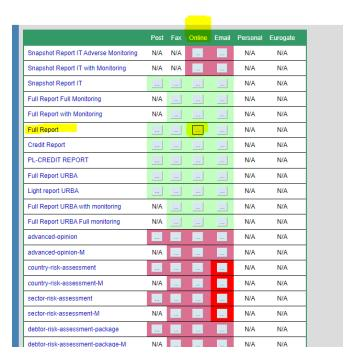
Ordering Additional Report format - technical part

Order	ng Additional API - technical part	. 1
1.	Update customer profile in ICON for accepting additional report formats	. 1
_		
2.	Ordering the product	. 2
2	.1 Ordering a credit report – 200	. 2

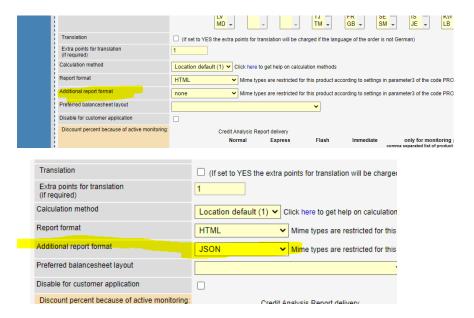
1. Update customer profile in ICON for accepting additional report formats

Go to ICON BackOffice => Customer => Products and choose the corresponding product and corresponding channel for delivery.

Click on



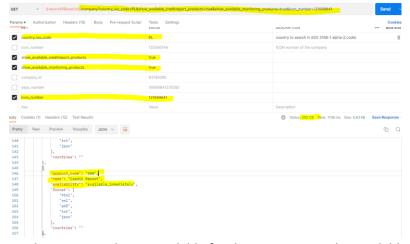
On the Section Additional report format, expand the drop down list and choose the wanted second format:



2. Ordering the product

2.1 Ordering a credit report – 200

- Identify the company and check the available products together with their availability:

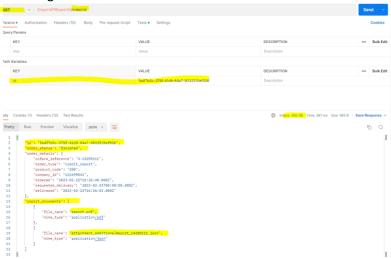


- CreditReport product is available for this company, and is available immediately.

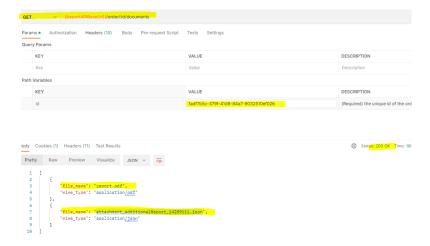
- Now customer can order the product in desired format(e.g. pdf):



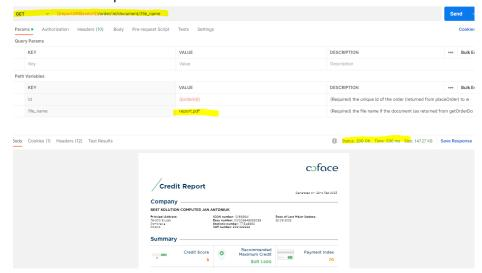
- Checking the status of the order:



- Check the documents available for this order(optional):



- Download the report in first format- the one ordered:



- Download the second format:

